SPECIFICATIONS Mycenter-HX630G


Table Size	630 x 630mm (24.8" x 24.8")
Table Indexing	0.001 Degree (4th Axis)
Tapped Hole (Size x Qty.)	M16 x 2.0 x 25
Max. Table Load	1,500kg / (3,300 lbs.)
Max. Workpiece Dian.	Ø1,080mm (Ø42.5")
Max. Workpiece Height	1,300mm (51.2")
ravels	
X-Axis Travel	1,100mm (43.3") / Twin Ballscrew Design
Y-Axis Travel	920mm (36.2") / Twin Ballscrew Design
Z-Axis Travel	1,050mm (41.3") / Twin Ballscrew Design
B-Axis Travel	0 to 360 Degrees Full 4th Axis
Table Surf. to Spindle Center	100 ~ 1,020mm (3.9" ~ 40.2")
Table Center to Spindle Nose	100 ~ 1,150mm (3.9" ~ 45.3")
pindle	
Spindle Taper	#50 NST (HSK-A100 Opt.)
Spindle Speed	35 ~ 12,000min ⁻¹ (8,000min ⁻¹ 0pt.)
Drive Method	Gear Drive, 4 Step
Maximum Spindle Torque	585.9 N•m (432.1 ft•lbs)
Spindle Motor	40kW (53HP AC/15 min)
	22kW (30HP AC/Cont.)
eed	
Rapid Feed X,Y,Z	60m/min (2,362ipm)
Cutting Feed Rate X,Y,Z	60m/min (2,362ipm)
Rapid Feed (B Axis)	12,000 deg/min (33.3min ⁻¹)
IPC	
Number of Pallets	2
APC Change Time	14.7 seconds
TC .	
Tool Storage Capacity	62 Tools (Opt. 112, 122, 162, 212)
Tool Selection Method	Random bi-directional, Fixed Pot
Tool Holder Style	CT (BT) 50
Max. Tool Dia.	Ø125mm (Ø4.9") / Ø320mm (Ø12.6")
Max. Tool Length	650mm (25.6")
Max. Tool Weight	30kg (66 lbs.)
Tool to Tool	2.1 seconds
Chip to Chip	5.2 seconds, min.
Itilities	
Power Requirement	65KVA, 200v AC, 3 Phase
Air Requirement	0.5 MPa, 410L/min (90psi, 14cfm)
Machine Dimensions	
Required Space (W x D)	4,134 x 5,760mm (162.7" x 226.8")
Machine Height	3,513mm (138.3")
Machine Net Weight	21,000kg (46,200 lbs.)
	. • • • • • • • • • • • • • • • • • • •

Available Options





Spindle and Tool Probes





Field Retrofittable 5th Axis Rotary Tables (available on both pallets)

Up to 1000psi Coolant Thru the Spindle Available





Machine Monitoring Software Suite

MTConnect Ready Adaptor

Field Expandable Multi-Pallet Systems

4

KITAMURA° MACHINERY CO., LTD.

Kitamura Machinery Co., Ltd. (Headquarters)
TEL: +81.766.63.1100 FAX: +81.766.63.1128
www.kitamura-machinery.co.jp

Kitamura Machinery of U.S.A., Inc. (Chicago) TEL: +1.847.520.7755 FAX: +1.847.520.7763 www.kitamura-machinery.com

Kitamura Machinery GmbH (Düsseldorf)
TEL: +49.211.65.6077 FAX: +49.211.904.7916
www.kitamura-machinery.eu







HORIZONTAL MACHINING CENTER

SIMPLIFY THE COMPLICATED


The ideal HMC for extra large parts and multi-fixtured tombstones

- Field expandable 2-station APC with 4th axis rotary table with Heidenhain high resolution rotary scale. 10 arc/sec positioning, 3 arc/sec repeatability.
- Ultra-high-speed rapid/cutting feeds, 60m/min (2,362ipm) on solid box ways
- Patented twin ballscrew and dual feedback technology in X. Y & Z axes
- Standard 62T (field expandable) fixed pot ATC can be expanded in the field up to 212 tools
- Powerful 53HP, 4-step gear driven, 12,000 min⁻¹ spindle. 8,000min⁻¹ and HSK spindle configurations are available options
- Fine resolution linear scale feedback in all axes (X,Y & Z)
- Standard 220psi coolant thru the spindle and wash coolant
- Double decker style chip conveyor and filtration system



Kitamura castings provide critical design benefits:

- Premium grade Meehanite cast iron
- Solid column construction
- Hand-scraped surfaces for absolute perfect fit with no gaps
- Solid Induction Hardened Boxways produced at our factory in Japan
- Zero overhang for guaranteed static accuracies of +/- 0.002mm (+/-0.000079") / full stroke



Induction hardened solid box guideways with linear scale feedback on all axes with twin ballscrew design in X,Y & Z axes.



The Mycenter-HX630G is designed to handle your largest part machining requirements. It easily handles workpieces up to Ø1,080mm (Ø42.5") x 1,300mm (51.2") H. The HX630G has a table load capacity of

With Power to handle the toughest cutting

conditions the Mycenter-HX630G features a

spindle that delivers high-efficiency cutting


performance with low energy consumption.

8.000min⁻¹ and 12.000min⁻¹ configurations

53HP, high-torque, 4-step gear driven

are available.

1,500kg (3,300Lbs).





Pioneering Icon CNC Operation with Interactive Touchscreen Display Technology


rumatik'i i

- 67 Million pulse encoder technology with 8,192 block look-ahead processing speeds
- Software upgrades throughout the life of the control
- Fanuc user-friendly
- Completely customizable and expandable user experience
- Video Guidance and visual programming
- Anywhere-Remote E-Mail status updates


The latest in control technology with a focus on ease of use for the operator



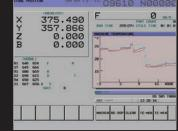
touch screen capabilities with user customized main menu touch screen and a variety of visual programming



offsets with just a few keystrokes. Four types of measurements are possible. Edge side measure, center measure, 3 point diameter center



Kitamura's Maintenance Support **Function Offers operator convenience** in displaying methods of machining maintenance, repair and parts support



Controls the effects of heat displacement in order to ensure +/-0.002mm (+/-0.000079") / Full stroke. Kitamura patented system

Positioning Accuracy +/-0.002mm (+/-0.000079") / Full Stroke

Repeatability +/-0.001mm (+/-0.000039")

World renowned JAPANESE design, engineering and manufacture since 1933